



(General Model Name: SF2300-BDM CP FCT PED SENS HW/B BACKUP)



### **CODE NUMBER**

3362115

## **DESCRIPTION**

Plug Adapter Power Supply, Below Deck Manual Mixing Valve, Polished Chrome Finish, 0.5 gpm, Multi-Laminar Spray, Infrared Sensor, Sloan® Hardwired-Powered Deck-Mounted Mid Integrated Base Body Faucet.

### **DETAILS**

Flow Rate: 0.5 gpm (2 Lpm) (0.5GPM)
Spray Type: Multi-Laminar (MLM)

Spout Type: Pedestal
Sensor Type: Infrared (IR)
Mounting Type: 4" Centerset
Power Supply: Plug Adapter (PLG)

• Temperature Mixer: Below Deck Manual Mixing Valve (BDM)

Finish: Polished Chrome (CP)
 Factory Default Timeout: 30s
 Factory Default GPC: 0.25

### **FEATURES**

Commercial Grade, ADA Compliant, Electronic, Sensor-Activated, Brass 4 Centerset Hand Washing Faucet with the following features:

• Splash-proof Circuit Control Module

• Adjustable Infrared Sensor Range

• 36" (914 mm) Long Sensor Cable

• 24" (610 mm) Long Flex Hose

• Filtered Solenoid Valve with serviceable Strainer Filter

• Includes Four (4) AA-size Batteries

• Includes appropriate Mounting Hardware

## **ELECTRICAL SPECIFICATIONS**

• Battery Life: 2 years 8,000 cycles/month

• Sensor Range: 0" (0mm)

• Timeout Adjustment Settings: 30s

## **DOWNLOADS**

• SF Series Installation Instructions

• SF Series (FR) Installation Instructions

• SF Series (SP) Installation Instructions

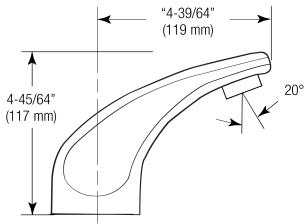
• SFP 35-A Installation Instructions

• Trim Plates Repair and Maintenance Guide


• Sloan 2300/2350 Repair and Maintenance Guide

Additional Downloads





## **COMPLIANCES & CERTIFICATIONS**



(ADA Compliant, ASME A112.18.1 Compliant, CalGreen Compliant, CEC Compliant, cUPC Certified, cUPC Low Lead Compliant, GPC 0.25 or less, NYC604.4, Proposition 65, TAS, UPC Certified, UPC Low Lead Compliant)

## **NOTES**

All information contained within this document subject to change without notice.

Looking for other variations of the SF-2300 product? View the general spec sheet with all options.

Find a matching soap dispenser for this faucet. Find a compatible sink for this faucet.

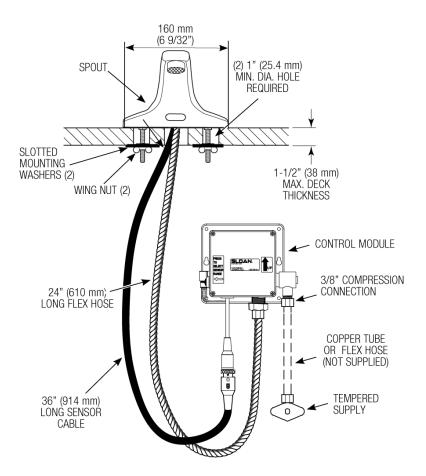
## WARRANTY

1 Year



(General Model Name: SF2300-BDM CP FCT PED SENS HW/B BACKUP)

## **ROUGH-IN**



# HOT AND COLD WATER SUPPLY APPLICATIONS

(SPECIFY IN MODEL VARIATION)

