

Chalice

Vessel bathroom sink with single faucet hole K-31705-1

Features

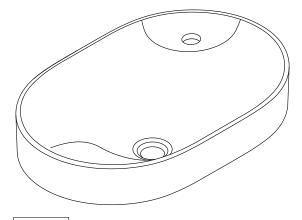
- Elongated oval basin.
- With overflow.
- Single faucet hole.
- Color matches seamlessly with other KOHLER® products.
- Color-matched drain cover sold separately.

Material

Vitreous china.

Installation

Vessel.



ADA

Codes/Standards ASME A112.19.2/CSA B45.1

ADA ICC/ANSI A117.1

KOHLER® One-Year Limited Warranty

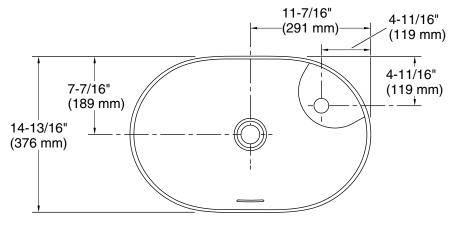
See website for detailed warranty information.

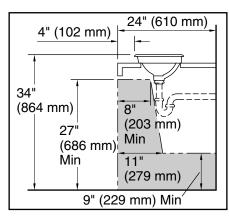


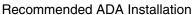


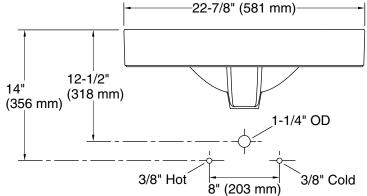
Chalice

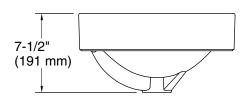
Vessel bathroom sink with single faucet hole K-31705-1











Technical Information

All product dimensions are nominal.

Installation: Vessel

Drain hole: 1-3/4" (45 mm)

Notes

Install this product according to the installation instructions.

ADA compliant when installed to the specific requirements of these regulations.

